

PUBLIC VOICE COMMITTEE MEETING

20 August 2019

ATTACHMENTS DISTRIBUTED UNDER SEPARATE COVER

REPORTS BY COUNCIL OFFICERS

Attachment A - PlansDA2018/01191 – 144 Maryland Drive MarylandAlterations and additions to commercial premises,
associated carpark, change of use, and erection of
tavern and signage

DISTRIBUTED UNDER SEPARATE COVER

MARYLAND SHOPPING CENTRE REDEVELOPMENT

GENERAL NOTES

NOT FOR CONSTRUCTION.
DO NOT SCALE DRAWINGS. USE FIGURED DIMENSIONS ONLY.

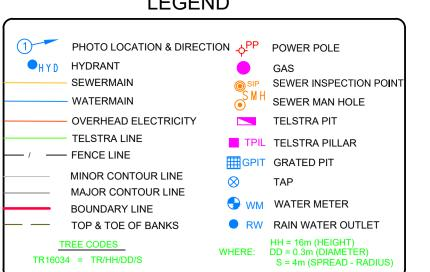
ALL LEVELS RELATIVE TO 'AUSTRALIAN HEIGHT DATUM'.

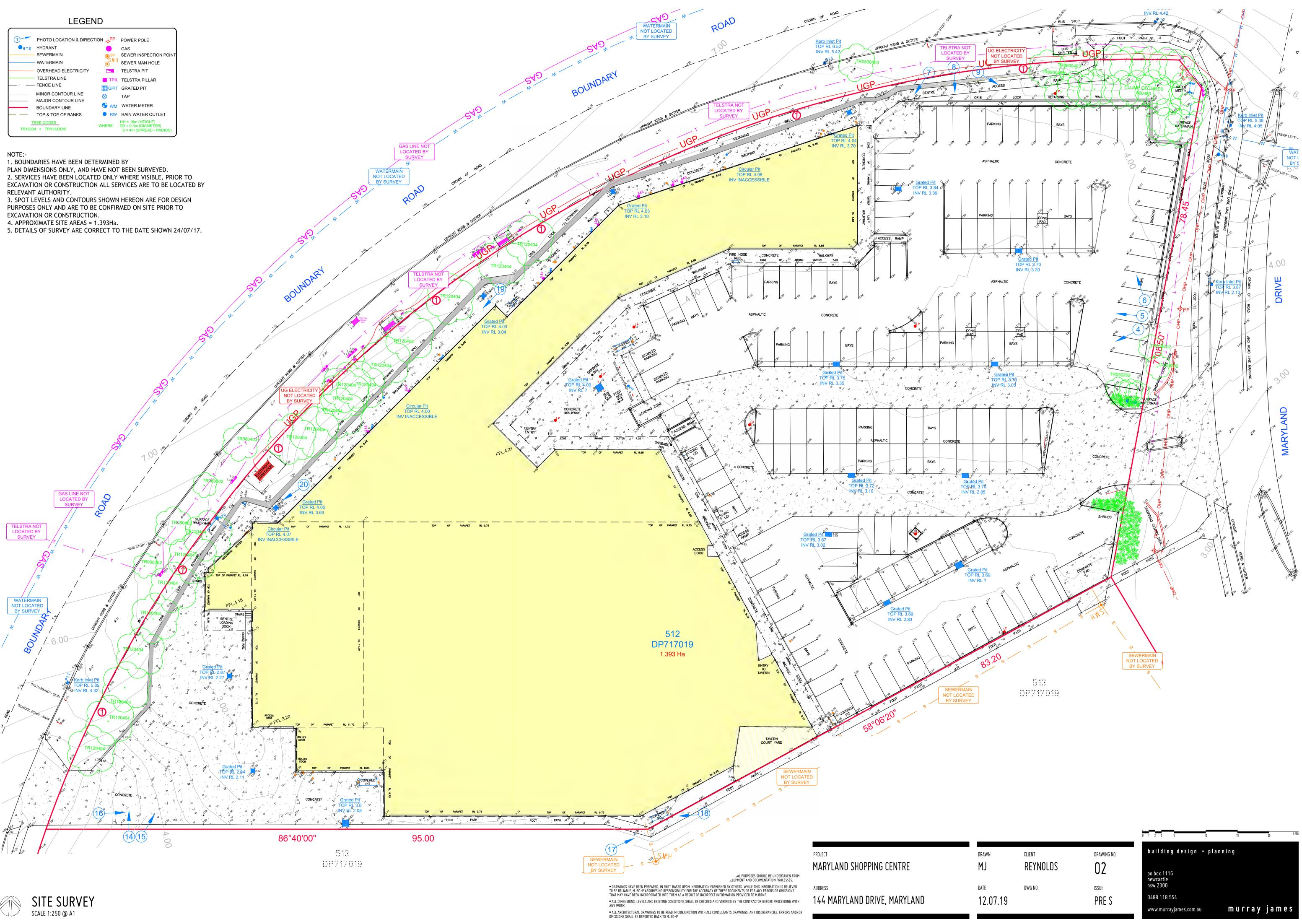
ALL AREA CALCULATIONS ARE PRELIMINARY ONLY AND APPROXIMATED. ALL AREAS FOR LEGAL PURPOSES SHOULD BE UNDERTAKEN FROM AS-CONSTRUCTED CONDITIONS. AREAS ARE LIKELY TO CHANGE DURING THE DESIGN DEVELOPMENT AND DOCUMENTATION PROCESSES.
 DRAWINGS HAVE BEEN PREPARED, IN PART, BASED UPON INFORMATION FURNISHED BY OTHERS. WHILE THIS INFORMATION IS BELIEVED TO BE RELIABLE, MJBD+P ASSUMES NO RESPONSIBILITY FOR THE ACCURACY OF THESE DOCUMENTS OR FOR ANY ERRORS OR OMISSIONS THAT MAY HAVE BEEN INCORPORATED INTO THEM AS A RESULT OF INCORRECT INFORMATION PROVIDED TO MJBD+P.
 ALL DIMENSIONS, LEVELS AND EXISTING CONDITIONS SHALL BE CHECKED AND VERIFIED BY THE CONTRACTOR BEFORE PROCEEDING WITH ANY WORK.

• ALL ARCHITECTURAL DRAWINGS TO BE READ IN CONJUNCTION WITH ALL CONSULTANTS DRAWINGS. ANY DISCREPANCIES, ERRORS AND/OR OMISSIONS SHALL BE REPORTED BACK TO MJBD+P

PROJECT	DRAWN
MARYLAND SHOPPING CENTRE	MJ
ADDRESS	DATE
	12

			0 1 2 3 5 10	15 2	0 1:250
DRAWN	CLIENT	DRAWING NO.	building design + pla	anning	
MJ	REYNOLDS	01	po box 1116 newcastle		
	DWG NO.		nsw 2300 0488 118 554		
12.07.19		PRE S	www.murrayjames.com.au	тиггау ј	ames









MARYLAND

MINMI ROAD

BILL ELLIOT OVAL MARYLAND SKATE PARK

GENERAL NOTES

• NOT FOR CONSTRUCTION. • DO NOT SCALE DRAWINGS. USE FIGURED DIMENSIONS ONLY.

• ALL LEVELS RELATIVE TO 'AUSTRALIAN HEIGHT DATUM'.

• ALL AREA CALCULATIONS ARE PRELIMINARY ONLY AND APPROXIMATED. ALL AREAS FOR LEGAL PURPOSES SHOULD BE UNDERTAKEN FROM As-constructed conditions. Areas are likely to change during the design development and documentation processes. • DRAWINGS HAVE BEEN PREPARED, IN PART, BASED UPON INFORMATION FURNISHED BY OTHERS. WHILE THIS INFORMATION IS BELIEVED To be reliable, MJBD+P assumes no responsibility for the accuracy of these documents or for any errors or omissions That may have been incorporated into them as a result of incorrect information provided to MJBD+P. • ALL DIMENSIONS, LEVELS AND EXISTING CONDITIONS SHALL BE CHECKED AND VERIFIED BY THE CONTRACTOR BEFORE PROCEEDING WITH 144 MARYLAND DRIVE, MARYLAND ANY WORK.

• ALL ARCHITECTURAL DRAWINGS TO BE READ IN CONJUNCTION WITH ALL CONSULTANTS DRAWINGS. ANY DISCREPANCIES, ERRORS AND/OR OMISSIONS SHALL BE REPORTED BACK TO MJBD+P

PROJECT	DRAWI
MARYLAND SHOPPING CENTRE	MJ
ADDRESS	DATE
	10

0 1 2 3 5 10 building design + planning CLIENT DRAWING NO. AWN REYNOLDS 03 po box 1116 newcastle nsw 2300 DWG NO. ISSUE 0488 118 554 PRE S 12.07.19 murray james www.murrayjames.com.au

NEWCASTLE UNIVERSITY



DENOTES NEW WORK





AERIAL PHOTO

GENERAL NOTES

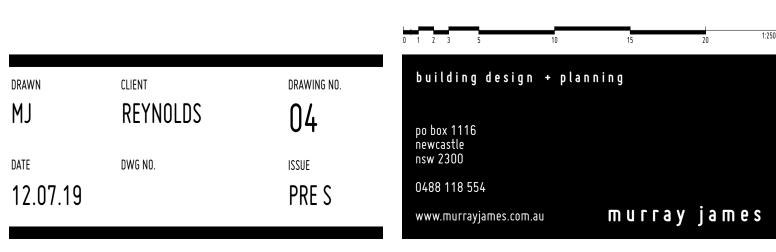
• NOT FOR CONSTRUCTION. • DO NOT SCALE DRAWINGS. USE FIGURED DIMENSIONS ONLY.

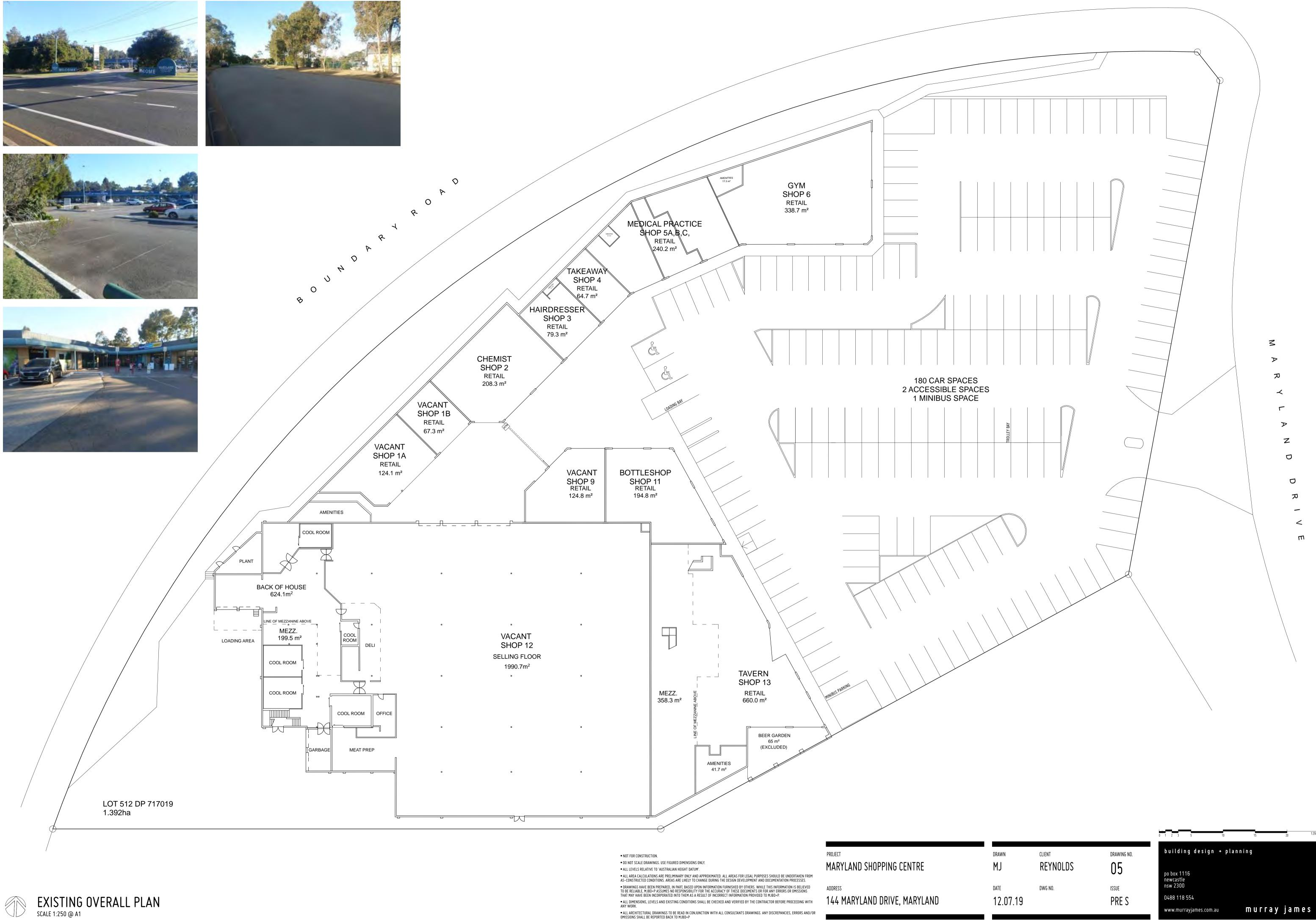
• ALL LEVELS RELATIVE TO 'AUSTRALIAN HEIGHT DATUM'.

• ALL AREA CALCULATIONS ARE PRELIMINARY ONLY AND APPROXIMATED. ALL AREAS FOR LEGAL PURPOSES SHOULD BE UNDERTAKEN FROM AS-CONSTRUCTED CONDITIONS. AREAS ARE LIKELY TO CHANGE DURING THE DESIGN DEVELOPMENT AND DOCUMENTATION PROCESSES. • DRAWINGS HAVE BEEN PREPARED, IN PART, BASED UPON INFORMATION FURNISHED BY OTHERS. WHILE THIS INFORMATION IS BELIEVED To be reliable, MJBD+P assumes no responsibility for the accuracy of these documents or for any errors or omissions That may have been incorporated into them as a result of incorrect information provided to MJBD+P. ALL DIMENSIONS, LEVELS AND EXISTING CONDITIONS SHALL BE CHECKED AND VERIFIED BY THE CONTRACTOR BEFORE PROCEEDING WITH
 ANY WORK.

ANY WORK.
• ALL ARCHITECTURAL DRAWINGS TO BE READ IN CONJUNCTION WITH ALL CONSULTANTS DRAWINGS. ANY DISCREPANCIES, ERRORS AND/OR OMISSIONS SHALL BE REPORTED BACK TO MJBD+P

PROJECT	DRAWN
MARYLAND SHOPPING CENTRE	MJ
ADDRESS	DATE
144 MARYLAND DRIVE, MARYLAND	12.

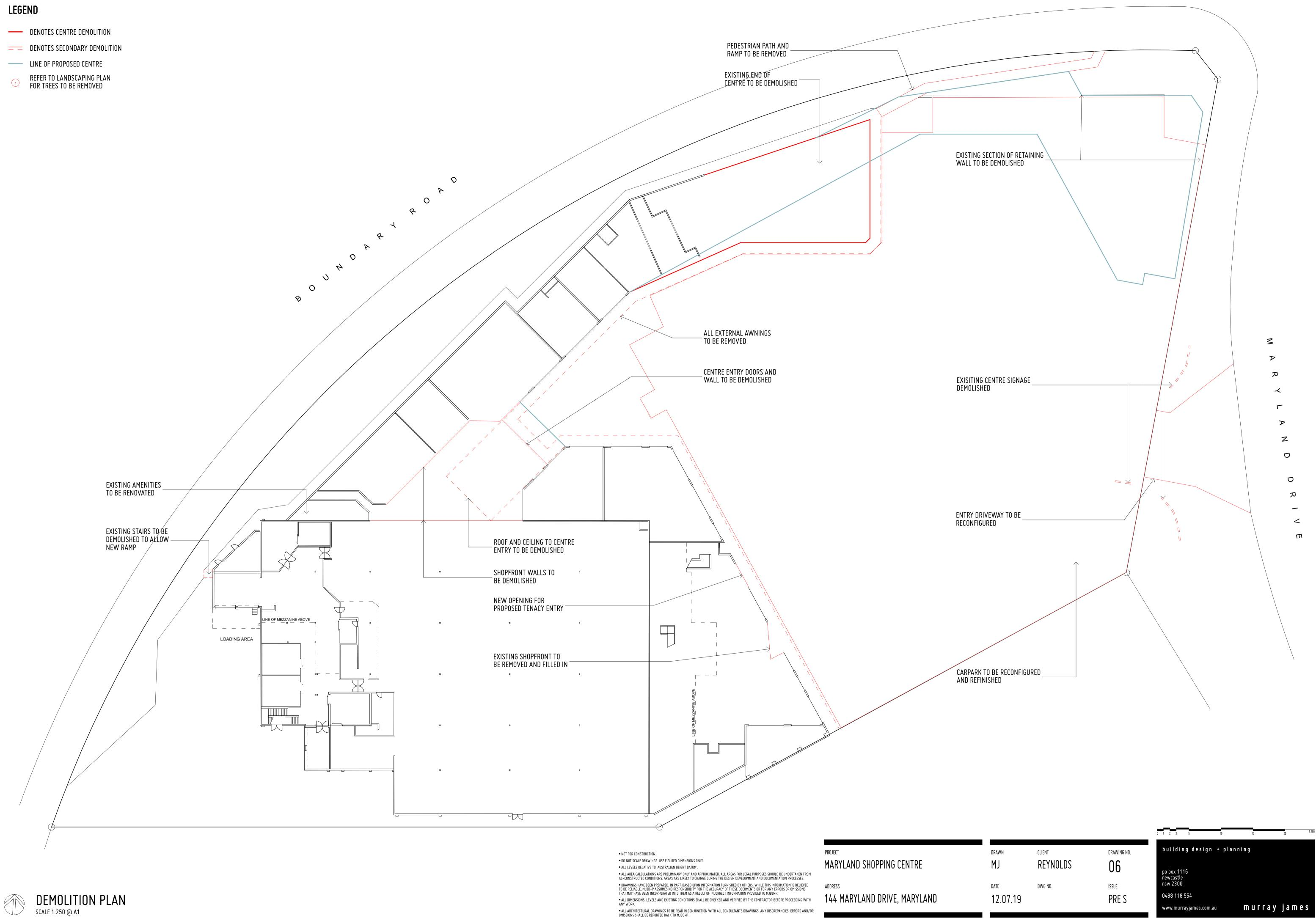






LEGEND

- **—** DENOTES SECONDARY DEMOLITION

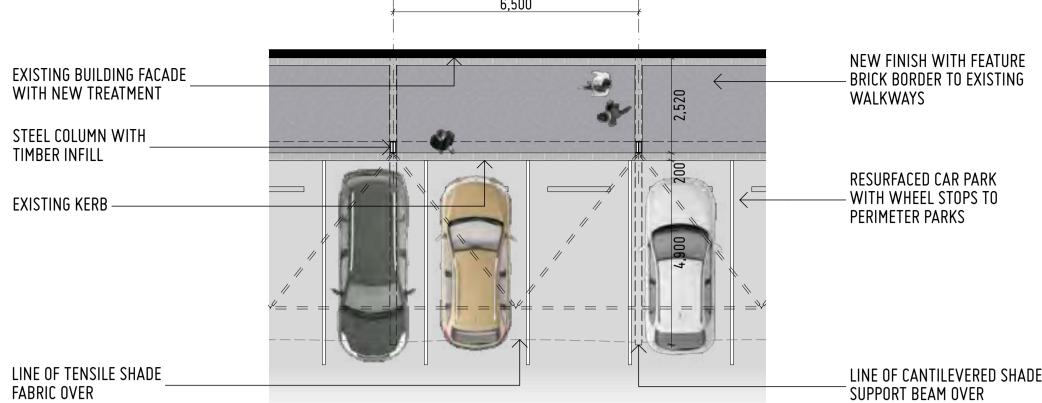






			0 1 2 3 3 10
DRAWN	CLIENT	DRAWING NO.	building design + planni
MJ	REYNOLDS	07	po box 1116
DATE	DWG NO.	ISSUE	newcastle nsw 2300
12.07.19		PRE S	0488 118 554
			www.murrayjames.com.au

murray james





ALFRESCO AND CENTRE ENTRY PLAN

SCALE 1:200 @ A1

DIMENSIONED CARPARK PLAN SCALE 1:200 @ A1

GENERAL NOTES

• NOT FOR CONSTRUCTION. • DO NOT SCALE DRAWINGS. USE FIGURED DIMENSIONS ONLY. • ALL LEVELS RELATIVE TO 'AUSTRALIAN HEIGHT DATUM'. • ALL AREA CALCULATIONS ARE PRELIMINARY ONLY AND APPROXIMATED. ALL AREAS FOR LEGAL PURPOSES SHOULD BE UNDERTAKEN FROM AS-CONSTRUCTED CONDITIONS. AREAS ARE LIKELY TO CHANGE DURING THE DESIGN DEVELOPMENT AND DOCUMENTATION PROCESSES. • DRAWINGS HAVE BEEN PREPARED, IN PART, BASED UPON INFORMATION FURNISHED BY OTHERS. WHILE THIS INFORMATION IS BELIEVED To be reliable, mJBD+P assumes no responsibility for the accuracy of these documents or for any errors or omissions That may have been incorporated into them as a result of incorrect information provided to mJBD+P. • ALL DIMENSIONS, LEVELS AND EXISTING CONDITIONS SHALL BE CHECKED AND VERIFIED BY THE CONTRACTOR BEFORE PROCEEDING WITH ANY WORK. ALL ARCHITECTURAL DRAWINGS TO BE READ IN CONJUNCTION WITH ALL CONSULTANTS DRAWINGS. ANY DISCREPANCIES, ERRORS AND/OR
OMISSIONS SHALL BE REPORTED BACK TO MJBD+P

PROJECT	drawn
MARYLAND SHOPPING CENTRE	MJ
ADDRESS	date
144 MARYLAND DRIVE, MARYLAND	12 .

CLIENT DRAWING NO. AWN REYNOLDS 08 DWG NO. ISSUE PRE S 2.07.19

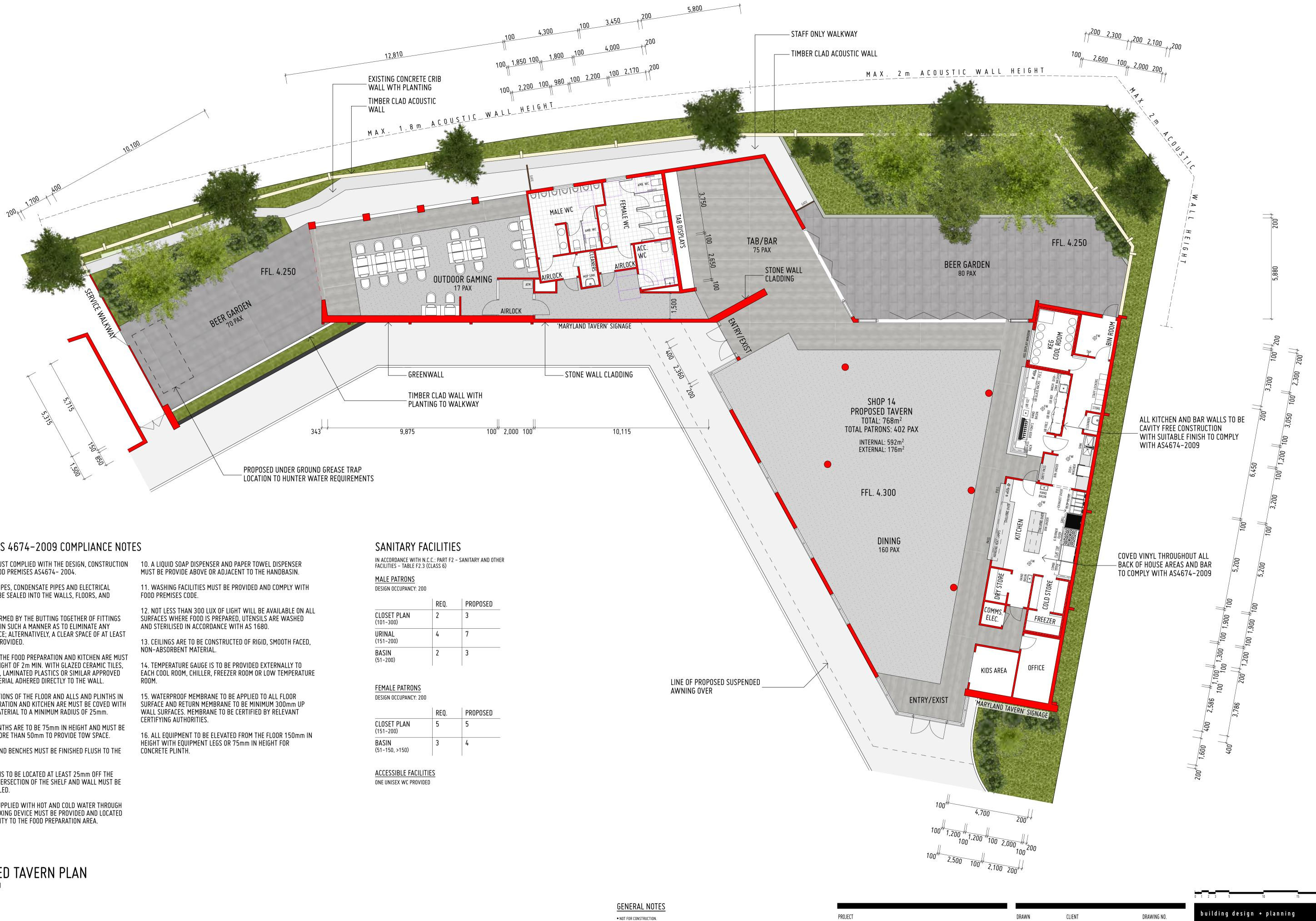
building design + planning

10

po box 1116 newcastle nsw 2300 0488 118 554 www.murrayjames.com.au

0 1 2 3 5

murray james



GENERAL AS 4674–2009 COMPLIANCE NOTES

1. ALL FIT OUT MUST COMPLIED WITH THE DESIGN, CONSTRUCTION & FITOUT FOR FOOD PREMISES AS4674-2004.

2. ALL SERVICE PIPES, CONDENSATE PIPES AND ELECTRICAL CONDUITS MUST BE SEALED INTO THE WALLS, FLOORS, AND PLINTHS.

3. ALL JOINTS FORMED BY THE BUTTING TOGETHER OF FITTINGS MUST BE SEALED IN SUCH A MANNER AS TO ELIMINATE ANY CAVITY OR CREVICE; ALTERNATIVELY, A CLEAR SPACE OF AT LEAST 75mm IS TO BE PROVIDED.

4. ALL WALLS IN THE FOOD PREPARATION AND KITCHEN ARE MUST BE TILED TO A HEIGHT OF 2m MIN. WITH GLAZED CERAMIC TILES, STAINLESS STEEL, LAMINATED PLASTICS OR SIMILAR APPROVED IMPERVIOUS MATERIAL ADHERED DIRECTLY TO THE WALL.

5. ALL INTERSECTIONS OF THE FLOOR AND ALLS AND PLINTHS IN THE FOOD PREPARATION AND KITCHEN ARE MUST BE COVED WITH AN APPROVED MATERIAL TO A MINIMUM RADIUS OF 25mm.

6. CONCRETE PLINTHS ARE TO BE 75mm IN HEIGHT AND MUST BE RECESSED NOT MORE THAN 50mm TO PROVIDE TOW SPACE.

7. SINKS, TUBS AND BENCHES MUST BE FINISHED FLUSH TO THE WALL.

8. ALL SHELVING IS TO BE LOCATED AT LEAST 25mm OFF THE WALL OR THE INTERSECTION OF THE SHELF AND WALL MUST BE COMPLETELY SEALED.

9. HANDBASIN SUPPLIED WITH HOT AND COLD WATER THROUGH AN APPROVED MIXING DEVICE MUST BE PROVIDED AND LOCATED IN CLOSE PROXIMITY TO THE FOOD PREPARATION AREA.

PROPOSED TAVERN PLAN SCALE 1:100 @ A1

	REQ.	PROPO
CLOSET PLAN (101-300)	2	3
URINAL (151-200)	4	7
BASIN (51-200)	2	3

	REQ.	PROP
CLOSET PLAN (151-200)	5	5
BASIN (51-150, >150)	3	4

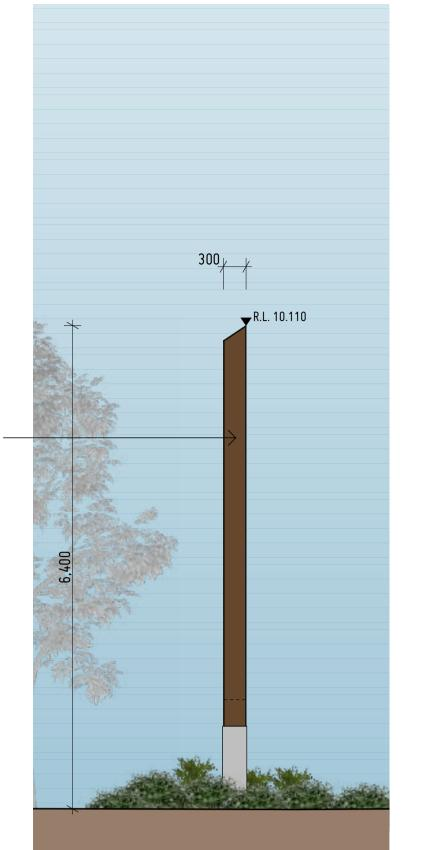
					0 1 2 3 5 10	15 20 1:250
	PROJECT	DRAWN	CLIENT	DRAWING NO.	building design + pla	anning
FROM	MARYLAND SHOPPING CENTRE	MJ	REYNOLDS	09	po box 1116 newcastle	
VED IS	ADDRESS	DATE	DWG NO.	ISSUE	nsw 2300	
WITH	144 MARYLAND DRIVE, MARYLAND	12.07.19		PRE S	0488 118 554	
ND/OR					www.murrayjames.com.au	murray james

• DO NOT SCALE DRAWINGS. USE FIGURED DIMENSIONS ONLY.

• ALL LEVELS RELATIVE TO 'AUSTRALIAN HEIGHT DATUM'. • ALL AREA CALCULATIONS ARE PRELIMINARY ONLY AND APPROXIMATED. ALL AREAS FOR LEGAL PURPOSES SHOULD BE UNDERTAKEN FROM

AS-CONSTRUCTED CONDITIONS. AREAS ARE LIKELY TO CHANGE DURING THE DESIGN DEVELOPMENT AND DOCUMENTATION PROCESSES. • DRAWINGS HAVE BEEN PREPARED, IN PART, BASED UPON INFORMATION FURNISHED BY OTHERS. WHILE THIS INFORMATION IS BELIEVED To be reliable, MJBD+P assumes no responsibility for the accuracy of these documents or for any errors or omissions That may have been incorporated into them as a result of incorrect information provided to MJBD+P. • ALL DIMENSIONS, LEVELS AND EXISTING CONDITIONS SHALL BE CHECKED AND VERIFIED BY THE CONTRACTOR BEFORE PROCEEDING WITH

ANY WORK. • ALL ARCHITECTURAL DRAWINGS TO BE READ IN CONJUNCTION WITH ALL CONSULTANTS DRAWINGS. ANY DISCREPANCIES, ERRORS AND/ OMISSIONS SHALL BE REPORTED BACK TO MJBD+P





STEEL COLUMN WITH TIMBER INFILL TO MATCH — AWNINGS

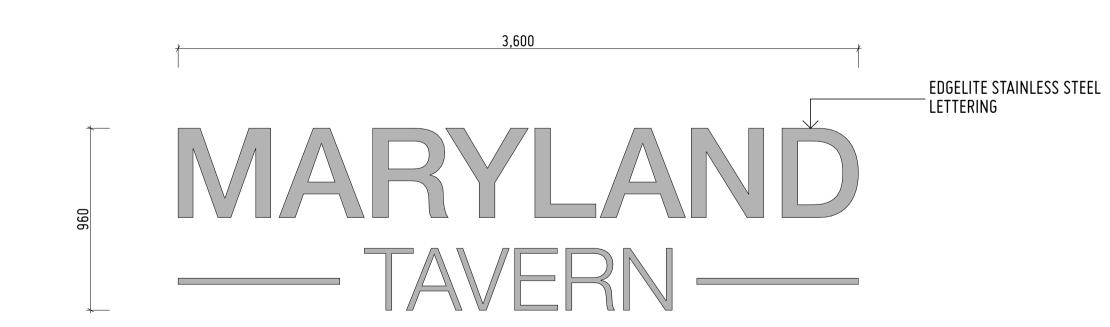
NEW CENTRE PYLON SIGNAGE

SCALE 1:100 @ A1

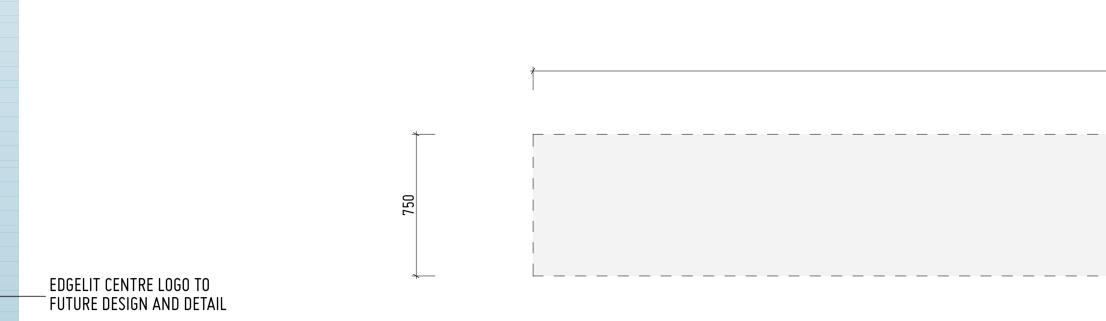


MARYLAND TAVERN SIGNAGE 1

SCALE 1:20 @ A1



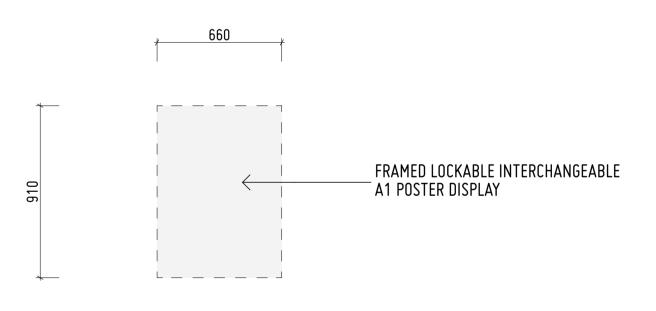
MARYLAND TAVERN SIGNAGE 2 SCALE 1:20 @ A1



SUPERMARKET RETAILER SIGNAGE (1x) SCALE 1:20 @ A1

5,000

TYPICAL TENANCY SIGNAGE (9x) SCALE 1:20 @ A1



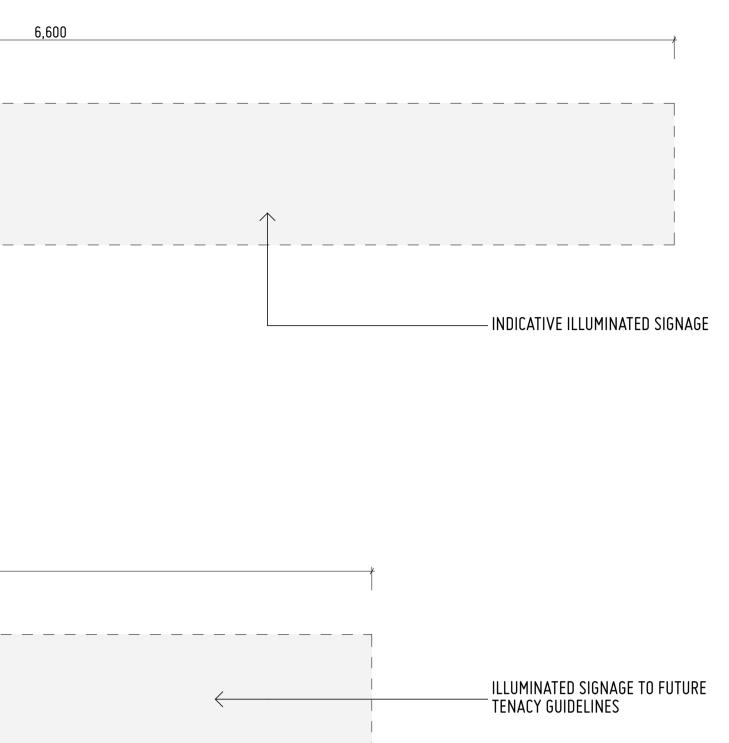
MARYLAND TAVERN A1 POSTER SIGNAGE (4x) SCALE 1:20 @ A1

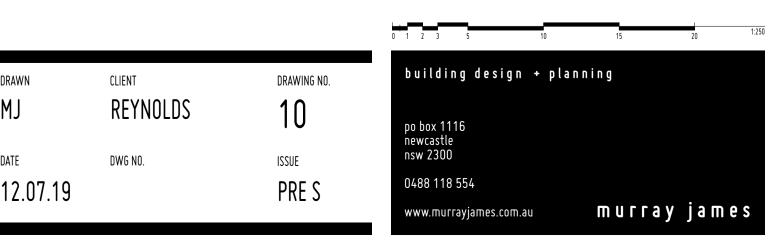
<u>GENERAL NOTES</u>		
• NOT FOR CONSTRUCTION.	PROJECT	DRA
• DO NOT SCALE DRAWINGS. USE FIGURED DIMENSIONS ONLY.		М
• ALL LEVELS RELATIVE TO 'AUSTRALIAN HEIGHT DATUM'.	MARYLAND SHOPPING CENTRE	*
• ALL AREA CALCULATIONS ARE PRELIMINARY ONLY AND APPROXIMATED. ALL AREAS FOR LEGAL PURPOSES SHOULD BE UNDERTAKEN FROM AS-CONSTRUCTED CONDITIONS. AREAS ARE LIKELY TO CHANGE DURING THE DESIGN DEVELOPMENT AND DOCUMENTATION PROCESSES.		
• DRAWINGS HAVE BEEN PREPARED, IN PART, BASED UPON INFORMATION FURNISHED BY OTHERS. WHILE THIS INFORMATION IS BELIEVED To be reliable, mjbd+p assumes no responsibility for the accuracy of these documents or for any errors or omissions	ADDRESS	DAT
THAT MAY HAVE BEEN INCORPORATED INTO THEM AS A RESULT OF INCORRECT INFORMATION PROVIDED TO MJBD+P.		1
• ALL DIMENSIONS, LEVELS AND EXISTING CONDITIONS SHALL BE CHECKED AND VERIFIED BY THE CONTRACTOR BEFORE PROCEEDING WITH ANY WORK.	144 MARYLAND DRIVE, MARYLAND	l.
• ALL ARCHITECTURAL DRAWINGS TO BE READ IN CONJUNCTION WITH ALL CONSULTANTS DRAWINGS. ANY DISCREPANCIES, ERRORS AND/OR DMISSIONS SHALL BE REPORTED BACK TO MJBD+P		

STEEL COLUMN WITH — TIMBER INFILL TO MATCH AWNINGS

__ INDICATIVE TENACY BACKLIT SIGNAGE ZONES

LOW LEVEL SHRUBBERY TO ENSURE SIGHT LINES







EAST ELEVATION (MARYLAND DRIVE) SCALE 1:200 @ A1

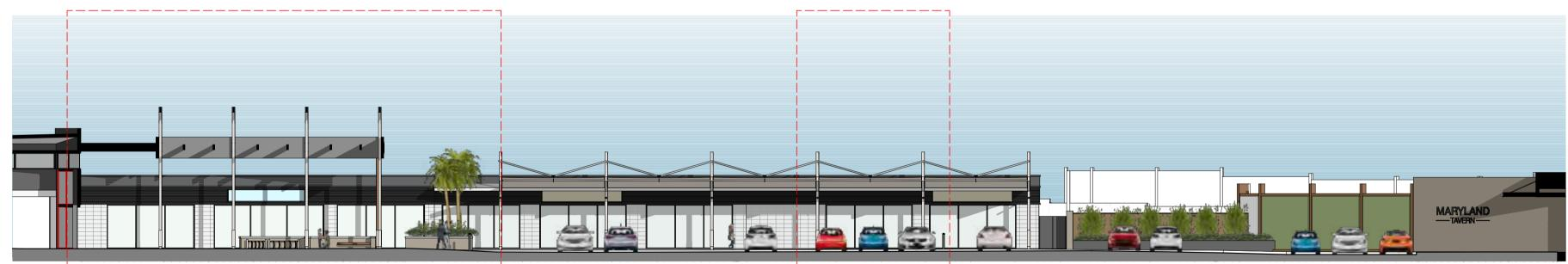


ELEVATION 2 – P10 EAST ELEVATION (INTERNAL) SCALE 1:200 @ A1



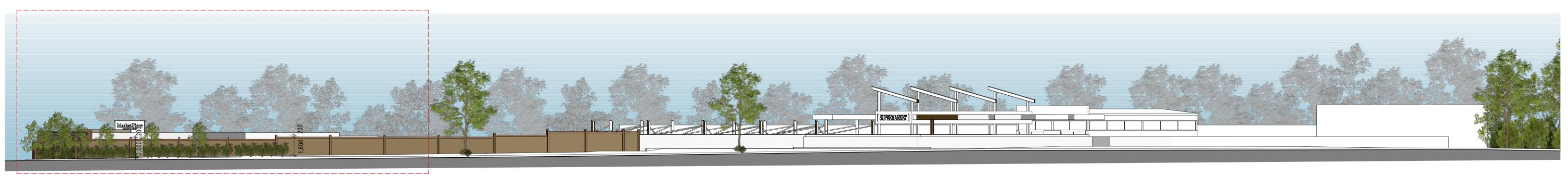
ELEVATION 5 - P10

ELEVATION 4 – P10 NORTH ELEVATION (INTERNAL) SCALE 1:200 @ A1



ELEVATION 8 - P11

ELEVATION 7 - P11 NORTH ELEVATION (INTERNAL) SCALE 1:200 @ A1

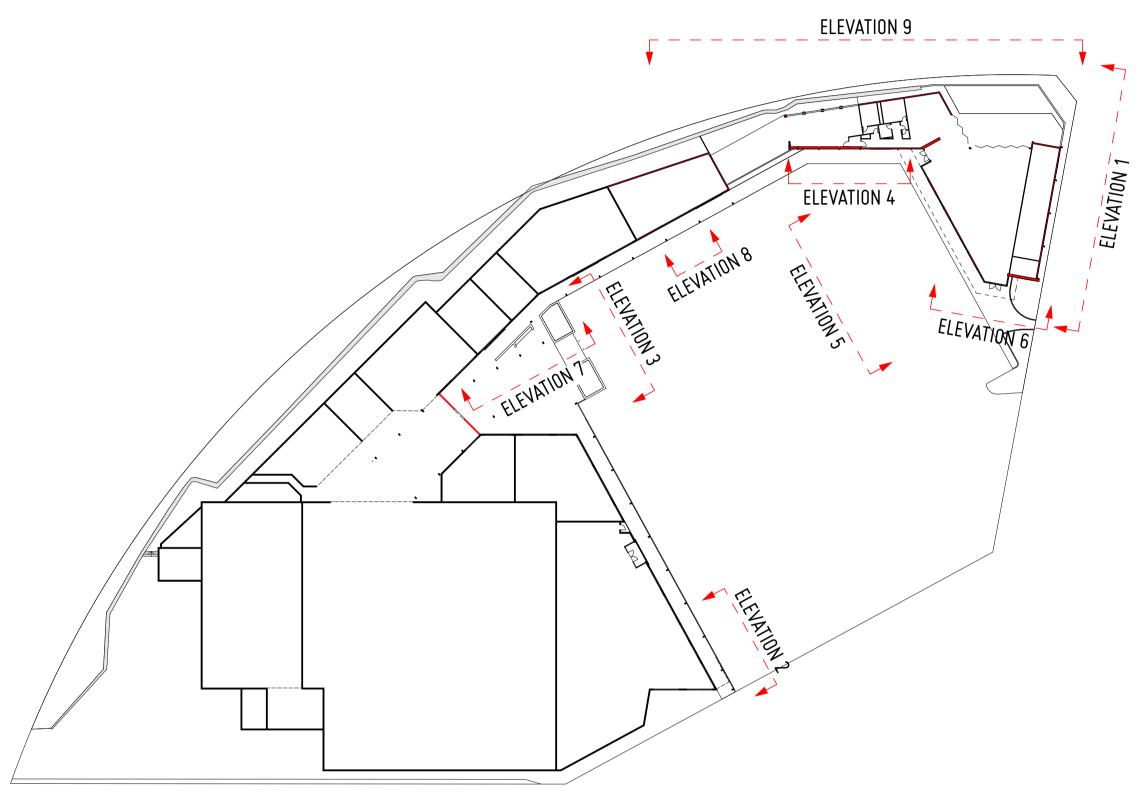


ELEVATION 9 - P11 NORTH ELEVATION (BOUNDARY ROAD) SCALE 1:200 @ A1

ELEVATION 1 - P10

ELEVATION 3 - P10

ELEVATION 6 - P11



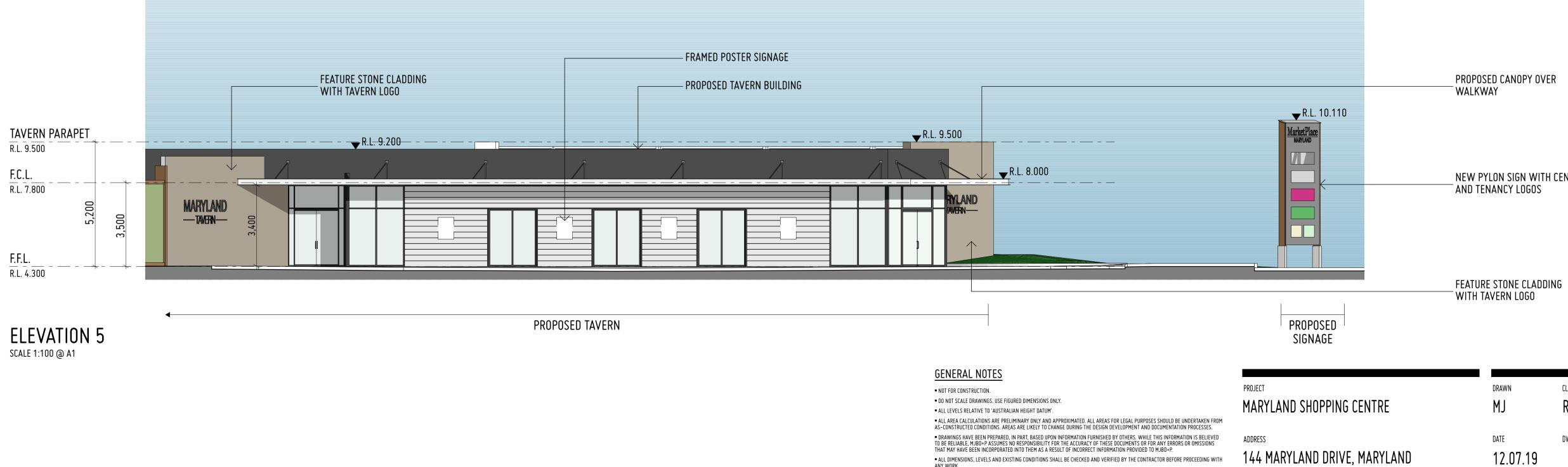
ELEVATION KEY PLAN

GENERAL NOTES • NOT FOR CONSTRUCTION. • DO NOT SCALE DRAWINGS. USE FIGURED DIMENSIONS ONLY. • ALL LEVELS RELATIVE TO 'AUSTRALIAN HEIGHT DATUM'. • ALL AREA CALCULATIONS ARE PRELIMINARY ONLY AND APPROXIMATED. ALL AREAS FOR LEGAL PURPOSES SHOULD BE UNDERTAKEN FROM AS-CONSTRUCTED CONDITIONS. AREAS ARE LIKELY TO CHANGE DURING THE DESIGN DEVELOPMENT AND DOCUMENTATION PROCESSES. • DRAWINGS HAVE BEEN PREPARED, IN PART, BASED UPON INFORMATION FURNISHED BY OTHERS. WHILE THIS INFORMATION IS BELIEVED To be reliable, mJBD+P assumes no responsibility for the accuracy of these documents or for any errors or omissions That may have been incorporated into them as a result of incorrect information provided to mJBD+P. • ALL DIMENSIONS, LEVELS AND EXISTING CONDITIONS SHALL BE CHECKED AND VERIFIED BY THE CONTRACTOR BEFORE PROCEEDING WITH ANY WORK. • ALL ARCHITECTURAL DRAWINGS TO BE READ IN CONJUNCTION WITH ALL CONSULTANTS DRAWINGS. ANY DISCREPANCIES, ERRORS AND/OR OMISSIONS SHALL BE REPORTED BACK TO MJBD+P

PROJECT	DRAWN	CLIENT	DRAWING NO.	building d
MARYLAND SHOPPING CENTRE	MJ	REYNOLDS	11	po box 1116
ADDRESS	DATE	DWG NO.	ISSUE	newcastle nsw 2300
144 MARYLAND DRIVE, MARYLAND	12.07.1	9	PRE S	0488 118 554
· · · · · · · · · · · · · · · · · · ·		-		www.murrayjan



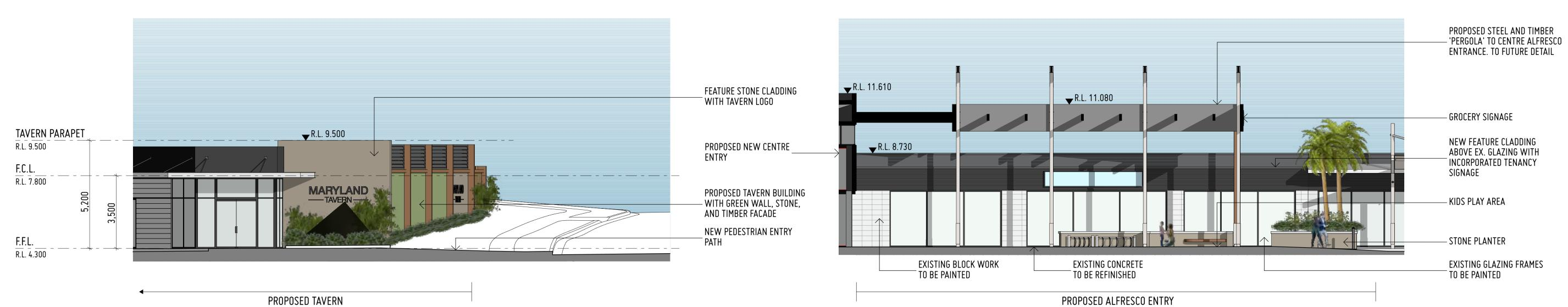




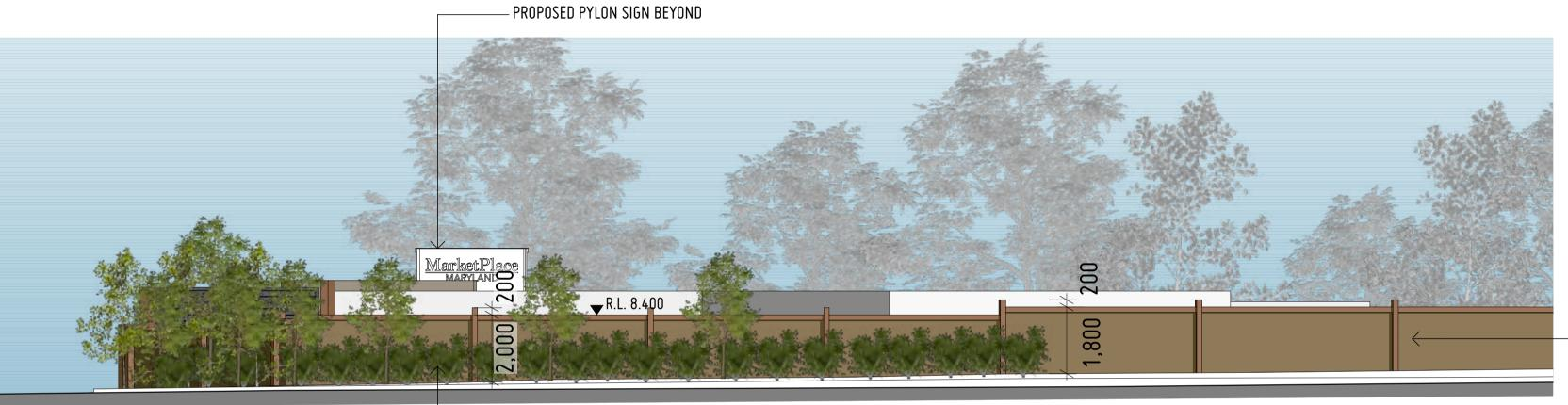
• ALL DIMENSIONS, LEVELS AND EXISTING CONDITIONS SHALL BE CHECKED AND VERIFIED BY THE CONTRACTOR BEFORE PROCEEDING WITH ANY WORK. ALL ARCHITECTURAL DRAWINGS TO BE READ IN CONJUNCTION WITH ALL CONSULTANTS DRAWINGS. ANY DISCREPANCIES, ERRORS AND/OR
 OMISSIONS SHALL BE REPORTED BACK TO MJBD+P

NEW PYLON SIGN WITH CENTRE

			0 1 2 3 5 10	15
WN	CLIENT	DRAWING NO.	building design + pl	anning
J	REYNOLDS	12	po box 1116 newcastle	
E	DWG NO.	ISSUE	nsw 2300	
2.07.19		PRE S	0488 118 554	
			www.murrayjames.com.au	тига



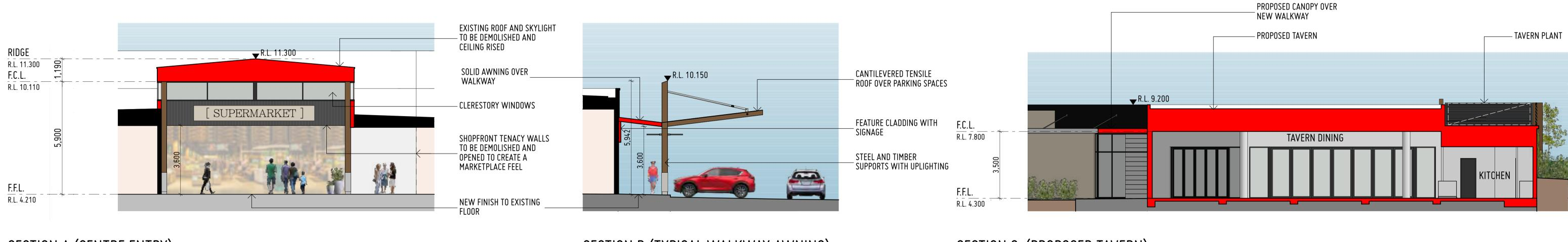
ELEVATION 6 SCALE 1:100 @ A1



TIMBER CLAD ACOUSTIC WALL MAX. 2m TO MAIN BEER GARDEN

ELEVATION 9 SCALE 1:100 @ A1

PROPOSED TAVERN AND BEER GARDENS



SECTION A (CENTRE ENTRY)

SCALE 1:100 @ A1

DENOTES NEW WORK


ELEVATION 7 SCALE 1:100 @ A1

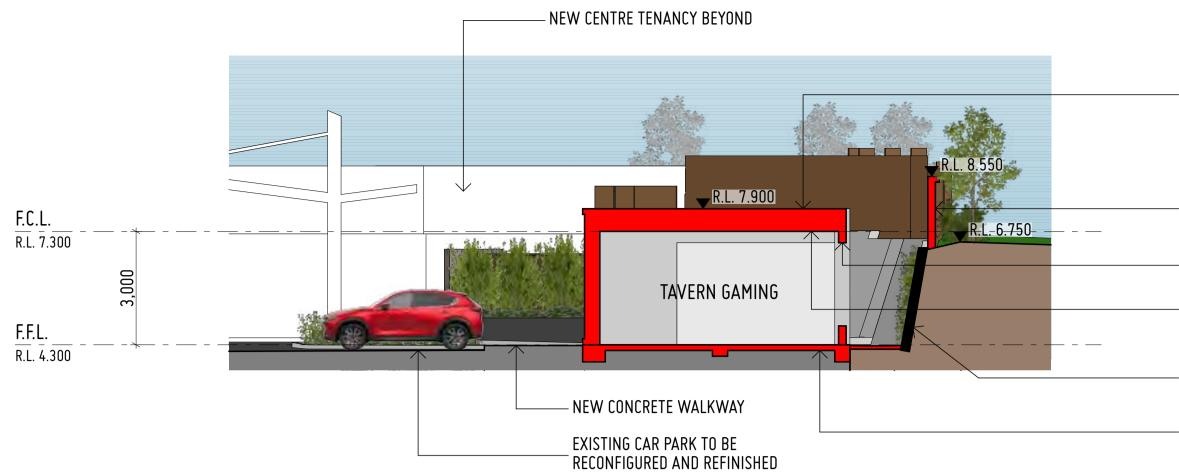
> TIMBER CLAD MAX. 1.8m — ACOUSTIC WALL TO GAMING AND SECONDARY BEER GARDEN

SECTION B (TYPICAL WALKWAY AWNING)

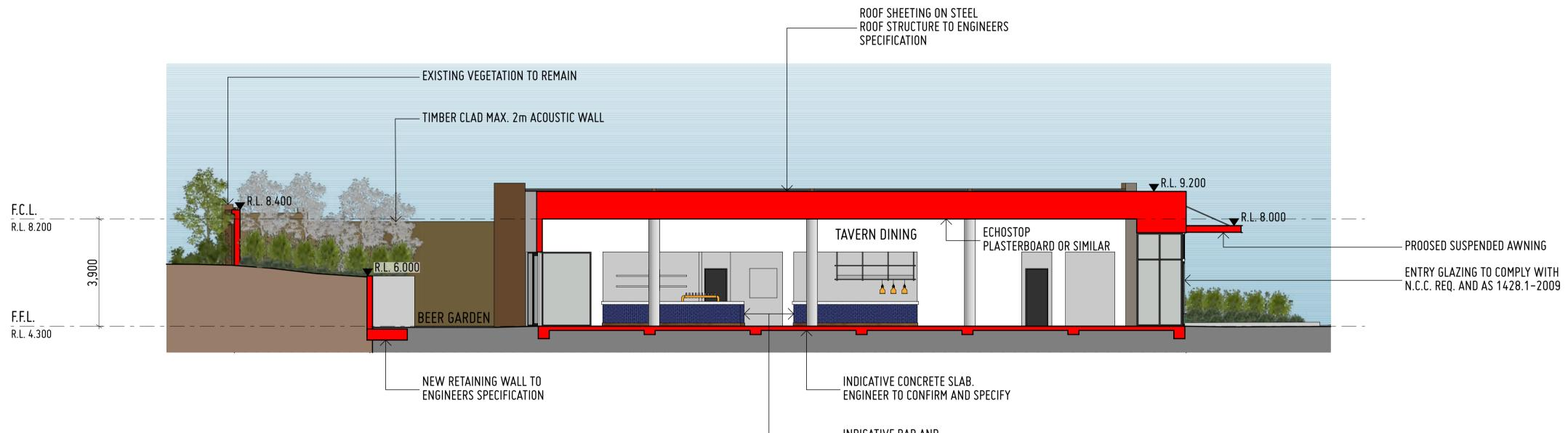
SECTION C (PROPOSED TAVERN)

GENERAL NOTES		
• NOT FOR CONSTRUCTION.	PROJECT	DRAWN
• DO NOT SCALE DRAWINGS. USE FIGURED DIMENSIONS ONLY.		MI
• ALL LEVELS RELATIVE TO 'AUSTRALIAN HEIGHT DATUM'.	MARYLAND SHOPPING CENTRE	MJ
 ALL AREA CALCULATIONS ARE PRELIMINARY ONLY AND APPROXIMATED. ALL AREAS FOR LEGAL PURPOSES SHOULD BE UNDERTAKEN FROM AS-CONSTRUCTED CONDITIONS. AREAS ARE LIKELY TO CHANGE DURING THE DESIGN DEVELOPMENT AND DOCUMENTATION PROCESSES. 		
• DRAWINGS HAVE BEEN PREPARED, IN PART, BASED UPON INFORMATION FURNISHED BY OTHERS. WHILE THIS INFORMATION IS BELIEVED To be reliable. MJBD+P Assumes no responsibility for the accuracy of these documents or for any errors or omissions	ADDRESS	DATE
THAT MAY HAVE BEEN INCORPORATED INTO THEM AS A RESULT OF INCORRECT INFORMATION PROVIDED TO MJBD+P.		
 ALL DIMENSIONS, LEVELS AND EXISTING CONDITIONS SHALL BE CHECKED AND VERIFIED BY THE CONTRACTOR BEFORE PROCEEDING WITH ANY WORK. 	144 MARYLAND DRIVE, MARYLAND	12.0
 ALL ARCHITECTURAL DRAWINGS TO BE READ IN CONJUNCTION WITH ALL CONSULTANTS DRAWINGS. ANY DISCREPANCIES, ERRORS AND/OR OMISSIONS SHALL BE REPORTED BACK TO MJBD+P 		





SECTION D (PROPOSED TAVERN) SCALE 1:100 @ A1



SECTION E (PROPOSED TAVERN) SCALE 1:100 @ A1

ROOF SHEETING ON STEEL — ROOF STRUCTURE TO ENGINEERS SPECIFICATION

– TIMBER CLAD MAX. 1.8m ACOUSTIC WALL

___RETRACTABLE SECURITY SHUTTER TO FUTURE DETAIL - ECHOSTOP PLASTERBOARD OR SIMILAR

EXISTING CONCRETE CRIB

INDICATIVE CONCRETE SLAB. ENGINEER TO CONFIRM AND SPECIFY

_ INDICATIVE BAR AND RESTAURANT FITOUT

<u>GENERAL NOTES</u>			
• NOT FOR CONSTRUCTION.	PROJECT		
• DO NOT SCALE DRAWINGS. USE FIGURED DIMENSIONS ONLY.	MARYLAND SHOPPING		
• ALL LEVELS RELATIVE TO 'AUSTRALIAN HEIGHT DATUM'.			
• ALL AREA CALCULATIONS ARE PRELIMINARY ONLY AND APPROXIMATED. ALL AREAS FOR LEGAL PURPOSES SHOULD BE UNDERTAKEN FROM AS-CONSTRUCTED CONDITIONS. AREAS ARE LIKELY TO CHANGE DURING THE DESIGN DEVELOPMENT AND DOCUMENTATION PROCESSES.			
• DRAWINGS HAVE BEEN PREPARED, IN PART, BASED UPON INFORMATION FURNISHED BY OTHERS. WHILE THIS INFORMATION IS BELIEVED To be reliable, mJbd+p assumes no responsibility for the accuracy of these documents or for any errors or omissions	ADDRESS		
HAT MAY HAVE BEEN INCORPORATED INTO THEM AS A RESULT OF INCORRECT INFORMATION PROVIDED TO MJBD+P.			
 ALL DIMENSIONS, LEVELS AND EXISTING CONDITIONS SHALL BE CHECKED AND VERIFIED BY THE CONTRACTOR BEFORE PROCEEDING WITH ANY WORK. 	144 MARYLAND DRIVE,		
ALL ARCHITECTURAL DRAWINGS TO BE READ IN CONJUNCTION WITH ALL CONSULTANTS DRAWINGS. ANY DISCREPANCIES, ERRORS AND/OR MISSIONS SHALL BE REPORTED BACK TO MJBD+P			

				0 1 2 3 5 10	15 20 1:250
	DRAWN	CLIENT	DRAWING NO.	building design + pl	anning
LAND SHOPPING CENTRE	MJ	REYNOLDS	14	po box 1116	
	DATE	DWG NO.	ISSUE	newcastle nsw 2300	
1ARYLAND DRIVE, MARYLAND	12.07.19)	PRE S	0488 118 554	
				www.murrayjames.com.au	murray james